


GLOBAL X GROWTH ASSET ALLOCATION COVERED CALL ETF

(FORMERLY HORIZONS GROWTH ASSET ALLOCATION COVERED CALL ETF)

(GRCC:TSX)

INTERIM REPORT | JUNE 30, 2024








Contents

MANAGEMENT REPORT OF FUND PERFORMANCE

	Management Discussion of Fund Performance	7
	Financial Highlights	11
	Past Performance	. 14
	Summary of Investment Portfolio	. 15
MANAG	BER'S RESPONSIBILITY FOR FINANCIAL REPORTING	. 16
FINANC	CIAL STATEMENTS	
	Statements of Financial Position	. 17
	Statement of Comprehensive Income	. 18
	Statement of Changes in Financial Position	. 19
	Statement of Cash Flows	. 20
	Schedule of Investments	. 21
	Notes to Financial Statements	. 22





A Message from the CEO

We are only halfway into 2024 and this year has already proven to be one of the most important and monumental in our company's history.

After publicly announcing our intention earlier in March, we successfully completed our rebrand from Horizons ETFs into Global X Investments Canada Inc. ("**Global X**") on May 1st, 2024.

With investors like you in mind, our decision to rebrand was rooted in a desire to offer Canadians the best of both worlds: the strength, extended reach and global network of experts that come with the internationally recognized Global X brand, alongside the continued local expertise and support we offer for navigating the Canadian investment landscape.

As part of the Global X platform, we are a part of something bigger: more than \$100 billion of ETF assets under management worldwide, backed by our parent company, Mirae Asset, which has more than \$800 billion in assets across 19 countries and markets.

Meanwhile, our suite of ETFs – one of Canada's largest and longest-running – continues to trade under their original ticker symbols and mandates, while the Horizons branded fund names were updated to the Global X brand. Another decision made with our investors' interests at heart.

Through this year and beyond, we remain committed to helping Canadians navigate and harness the emerging trends shaping markets while delivering exceptional investment solutions and client experiences.

I am proud to highlight other successes that Global X has achieved so far this year, within our business and for our investors.

In June, Global X was recognized as the ETF Provider of the Year at the 2024 Wealth Professional Awards. The award recognizes the outstanding asset management firm that specializes in exchange-traded funds (ETFs) which consistently delivers superior advisor service while pushing the boundaries with innovation and industry best practices over the last 12 months. This recognition reflects our commitment to delivering high-quality investment solutions and underscores Global X's position as a Canadian ETF industry leader.

In May, we launched the largest number of funds in our company's history, with 17 new ETFs.

In partnership with the world's leading index providers, including Nasdaq, S&P and MSCI, we expanded our Equity Essentials suite – strategies that offer low-cost, benchmark exposure – with 15 new ETFs, including innovative covered call and light leverage overlays. Our expanded Equity Essentials suite is designed to empower Canadians to invest the way they want, whether they're looking for greater income potential, amplified growth potential, or both.

On the thematic side, new launches included mandates focused on the emerging AI revolution, through Global X Artificial Intelligence & Technology Index ETF ("AIGO") and to today's top global giants, through the Global X Innovative Bluechip Top 10 Index ETF ("TTTX").

There are many more exciting launches in store for 2024 and I am excited to share additional details with you soon.

At Global X, we embrace innovation in everything that we do. From our roots as one of Canada's first ETF providers to our proud legacy of launching first-of-their-kind investment products, we are driven by boldness, vision, and a commitment to exceptional quality and client experience.


Under our new brand, our new motto is "Innovation meets Investing". We are committed to being there, alongside you, to help you explore a world of investment possibility and global opportunity.

Thank you for your continued support.

Sincerely,

Rohit Mehta

President & CEO of Global X Investments Canada Inc.





MANAGEMENT REPORT OF FUND PERFORMANCE

This interim management report of fund performance for Global X Growth Asset Allocation Covered Call ETF (formerly Horizons Growth Asset Allocation Covered Call ETF) ("GRCC" or the "ETF") contains financial highlights and is included with the unaudited interim financial statements for the investment fund. You may request a copy of the ETF's unaudited interim or audited annual financial statements, interim or annual management report of fund performance, current proxy voting policies and procedures, proxy voting disclosure record, or quarterly portfolio disclosures, at no cost, from the ETF's manager, Global X Investments Canada Inc. ("Global X" or the "Manager"), by calling toll free 1-866-641-5739, or locally (416) 933-5745, by writing to us at: 55 University Avenue, Suite 800, Toronto ON, M5J 2H7, or by visiting our website at www.globalx.ca or SEDAR+ at www.sedarplus.ca.

This document may contain forward-looking statements relating to anticipated future events, results, circumstances, performance, or expectations that are not historical facts but instead represent our beliefs regarding future events. By their nature, forward-looking statements require us to make assumptions and are subject to inherent risks and uncertainties. There is significant risk that predictions and other forward-looking statements will not prove to be accurate. We caution readers of this document not to place undue reliance on our forward-looking statements as a number of factors could cause actual future results, conditions, actions or events to differ materially from the targets, expectations, estimates or intentions expressed or implied in the forward-looking statements.

Actual results may differ materially from management expectations as projected in such forward-looking statements for a variety of reasons, including but not limited to market and general economic conditions, interest rates, regulatory and statutory developments, the effects of competition in the geographic and business areas in which the ETF may invest and the risks detailed from time to time in the ETF's prospectus. New risk factors emerge from time to time and it is not possible for management to predict all such risk factors. We caution that the foregoing list of factors is not exhaustive, and that when relying on forward-looking statements to make decisions with respect to investing in the ETF, investors and others should carefully consider these factors, as well as other uncertainties and potential events, and the inherent uncertainty of forward-looking statements. Due to the potential impact of these factors, the Manager does not undertake, and specifically disclaims, any intention or obligation to update or revise any forward-looking statements, whether as a result of new information, future events or otherwise, unless required by applicable law.

Management Discussion of Fund Performance

Investment Objective and Strategies

The investment objective of GRCC is to provide a combination of a high level of income and moderate long-term capital growth, primarily by investing in exchange traded funds that provide exposure to a globally diversified portfolio of equity and fixed income securities. To mitigate downside risk and generate premiums, GRCC will be exposed to a dynamic option writing program.

In order to achieve its investment objective, GRCC primarily invests, directly or indirectly, in exchange traded funds that provide exposure to a globally diversified portfolio of equity and fixed income securities. The Manager seeks to maintain a long-term strategic asset allocation of approximately 80% equity securities and 20% fixed income securities (under normal market conditions). The portfolio asset mix may be reconstituted and rebalanced from time to time at the sole discretion of the Manager.

To generate premiums, GRCC is exposed, directly or indirectly, to an actively managed option writing strategy that will generally write options, at the discretion of the Manager, on up to approximately 50% of the value GRCC's portfolio. Notwithstanding the foregoing, GRCC may be exposed to or write options on a greater or lesser percentage of the portfolio, from time to time, at the discretion of the Manager.

GRCC, at its sole discretion, may elect to hedge the foreign currency exposure of its fixed income investments back to the Canadian dollar through the use of currency forwards or investments in hedged fixed income exchange traded funds. GRCC will not hedge the foreign currency exposure of any asset class other than fixed income.

GRCC may also hold cash and cash equivalents or other money market instruments in order to meet its obligations.



Management Discussion of Fund Performance (continued)

Risk

The Manager performs a review of the ETF's risk rating at least annually, as well as when there is a material change in the ETF's investment objective or investment strategies. During the period, there were no changes to the ETF that materially affected the overall risk level associated with an investment in the ETF. The current risk rating for the ETF is: low to medium.

Risk ratings are determined based on the historical volatility of the ETF as measured by the standard deviation of its performance against its mean. The risk categorization of the ETF may change over time and historical volatility is not indicative of future volatility. Generally, a risk rating is assigned to the ETF based on a rolling 10-year standard deviation of its returns, the return of an underlying index, or of an applicable proxy. In cases where the Manager believes that this methodology produces a result that is not indicative of the ETF's future volatility, the risk rating may be determined by the ETF's category. Risk ratings are not intended for use as a substitute for undertaking a proper and complete suitability or financial assessment by an investment advisor.

The risks and the full description of each risk to which an investment in the ETF is subject are disclosed in the ETF's most recent prospectus. The most recent prospectus is available at www.globalx.ca or from www.sedarplus.ca, or by contacting Global X Investments Canada Inc. directly via the contact information on the back page of this document.

Prospective investors should read the ETF's most recent prospectus and consider the full description of the risks contained therein before purchasing units.

Results of Operations

For the period ended June 30, 2024, units of the ETF returned 7.73%, when including distributions paid to unitholders. This compares to a return of 12.49% for the S&P Global 1200 Index (the "Index") on a total return basis for the same period.

The Index provides efficient exposure to the global equity market, capturing approximately 70% of global market capitalization.

GRCC seeks to provide a combination of a high level of income and moderate long-term capital growth, primarily by investing in exchange traded funds that provide exposure to a globally diversified portfolio of equity and fixed income securities. To mitigate downside risk and generate premiums, GRCC will be exposed to a dynamic option writing program.

Market Review

During the first half of 2024, global equities rose. Developed markets generated positive returns in the first half of the year. As inflationary pressures began to ease, the European Central Bank made its first cut, with further cuts expected. In Japan, the Nikkei 225 index soared 19.3% in the first half while the Japanese Yen sank to a new 38-year low despite the nation's central bank intervention to support its currency.

Emerging market equities also generated strong momentum in the period. The two biggest emerging market economies – China and India – both showed healthy progress. General sentiment remains cautiously optimistic on emerging markets as developed market growth has slowed. However, upcoming U.S. presidential elections are poised to create more uncertainties in foreign policy and trade relations.

Portfolio Review

For the period ended June 30, 2024, the top performers in the ETF's portfolio were Global X Nasdaq-100 Covered Call ETF, Global X S&P 500 Covered Call ETF, and Global X S&P/TSX 60 Covered Call ETF, gaining 16.19%, 11.06% and 3.34%, respectively. The worst performers in the ETF's portfolio for the period were Global X MSCI EAFE Covered Call ETF, Global X Mid-Term U.S. Treasury Premium Yield ETF, and Global X Canadian Select Universe Bond Index Corporate Class ETF returning -1.86%, -1.24%, and -0.79%, respectively.

(formerly Horizons Growth Asset Allocation Covered Call ETF)

Management Discussion of Fund Performance (continued)

The ETF's performance was consistent with the investment objective using Global X ETFs to gain exposure to different sectors. During the reporting period, equity fund holdings were positive performers. Equities outpaced fixed income and therefore were a larger contributor to overall portfolio performance.

The portfolio benefited from broad volatility as markets navigated the various risks that impacted equities during the period. This volatility allowed the Fund to generate higher premiums on the options it sells, thereby increasing the distributions the Fund can pay to investors. Generally, the covered call overlay is expected to outperform when the market is flat or moving downwards and underperforms during sharp upward movements.

Outlook

For the remainder of the year, the covered call strategy is favourably positioned to potentially provide value from a yield, hedging and upside capture perspective in the current environment. The ETF has an option overlay strategy from holding CNCC, MPAY, QQCC and USCC as well as writing options on EFA and EEM. The premiums generated from the option writing strategy have declined slightly over the last 12 months and may remain at similar levels for the rest of the year.

Other Operating Items and Changes in Net Assets Attributable to Holders of Redeemable Units

The ETF effectively began operations on October 10, 2023. Therefore, the six-month period ended June 30, 2024, represents the first full interim reporting period for the ETF. For the six-month period ended June 30, 2024, the ETF generated gross comprehensive income (loss) from investments and derivatives (which includes changes in the fair value of the ETF's portfolio) of \$310,210. The ETF incurred management, operating and transaction expenses of \$37,529 of which \$22,238 was either paid or absorbed by the Manager on behalf of the ETF. The waiving and/or absorption of such fees and/or expenses by the Manager may be terminated at any time, or continued indefinitely, at the discretion of the Manager.

The ETF distributed \$201,057 to unitholders during the period.

Presentation

The attached financial statements have been prepared in accordance with IFRS Accounting Standards ("IFRS") as issued by the International Accounting Standards Board. Any mention of total net assets, net assets, net asset value or increase (decrease) in net assets in the financial statements and/or management report of fund performance is referring to net assets or increase (decrease) in net assets attributable to holders of redeemable units as reported under IFRS.

Recent Developments

Other than indicated below, there are no recent industry, management or ETF related developments that are pertinent to the present and future of the ETF.

Name Change

On March 6, 2024, Horizons ETFs Management (Canada) Inc., the investment manager of the ETF, announced that it will rebrand as Global X Investments Canada Inc., in May 2024. The name change is not expected to change any of the day-to-day operations of the ETF. The operations, personnel and responsibilities of the Investment Manager remain unchanged.



Management Discussion of Fund Performance (continued)

ETF Name Change

Effective May 1, 2024, the name of the ETF changed from Horizons Growth Asset Allocation Covered Call ETF to Global X Growth Asset Allocation Covered Call ETF. The name of the ETF has been changed to reflect the Global X brand.

Related Party Transactions

Certain services have been provided to the ETF by related parties and those relationships are described below.

Manager, Trustee and Investment Manager

The manager, trustee and investment manager of the ETF is Global X Investments Canada Inc., 55 University Avenue, Suite 800, Toronto, Ontario, M5J 2H7, a corporation incorporated under the laws of Ontario.

If the ETF invests in other Global X ETFs, Global X may receive management fees in respect of the ETF's assets invested in such Global X ETFs. In addition, any management fees paid to the Manager (described in detail on page 13) are related party transactions, as the Manager is considered to be a related party to the ETF. Fees paid to the Independent Review Committee are also considered to be related party transactions. Both the management fees and fees paid to the Independent Review Committee are disclosed in the statement of comprehensive income in the attached financial statements of the ETF. The management fees payable by the ETF as at June 30, 2024, and December 31, 2023, are disclosed in the statements of financial position.



Financial Highlights

The following tables show selected key financial information about the ETF and are intended to help you understand the ETF's financial performance for the current interim reporting period and since it effectively began operations on October 10, 2023. This information is derived from the ETF's audited annual financial statements and the current unaudited interim financial statements. Please see the front page for information on how you may obtain the ETF's annual or interim financial statements.

The ETF's Net Assets per Unit

Period ⁽¹⁾	2024	2023
Net assets, beginning of period	\$ 20.46	20.00
Increase (decrease) from operations:		
Total revenue	0.25	0.17
Total expenses	(0.07)	(0.04)
Realized gains (losses) for the period	0.89	(0.04)
Unrealized gains (losses) for the period	0.28	0.90
Total increase (decrease) from operations (2)	1.35	0.99
Distributions:		
From net investment income (excluding dividends)	(0.87)	(0.01)
From net realized capital gains	_	(0.02)
From return of capital	-	(0.39)
Total distributions (3)	(0.87)	(0.42)
Net assets, end of period (4)	\$ 21.16	20.46

- 1. This information is derived from the ETF's unaudited interim financial statements and audited annual financial statements.
- 2. Net assets per unit and distributions are based on the actual number of units outstanding at the relevant time. The increase (decrease) from operations is based on the weighted average number of units outstanding over the financial period.
- 3. Income, dividend and/or return of capital distributions, if any, are paid in cash, reinvested in additional units of the ETF, or both. Capital gains distributions, if any, may or may not be paid in cash. Non-cash capital gains distributions are reinvested in additional units of the ETF and subsequently consolidated. They are reported as taxable distributions and increase each unitholder's adjusted cost base for their units. Neither the number of units held by the unitholder, nor the net asset per unit of the ETF change as a result of any non-cash capital gains distributions. Distributions classified as return of capital, if any, decrease each unitholder's adjusted cost base for their units. The characteristics of distributions, if any, are determined subsequent to the end of the ETF's tax year. Until such time, distributions are classified as from net investment income (excluding dividends) for reporting purposes.
- 4. The Financial Highlights are not intended to act as a continuity of the opening and closing net assets per unit.

(formerly Horizons Growth Asset Allocation Covered Call ETF)

Financial Highlights (continued)

Ratios and Supplemental Data

Period (1)	2024	2023
Net asset value (000's)	\$ 6,878	2,558
Number of units outstanding (000's)	325	125
Management expense ratio (2)(5)	0.60%	0.73%
Management expense ratio excluding proportion of expenses from underlying investment funds	0.59%	0.59%
Management expense ratio before waivers and absorptions ⁽³⁾	1.99%	3.02%
Trading expense ratio (4)(5)	0.23%	0.52%
Trading expense ratio excluding proportion of costs from underlying investment funds	0.07%	0.29%
Portfolio turnover rate (6)	53.95%	2.41%
Net asset value per unit, end of period	\$ 21.16	20.46
Closing market price	\$ 21.17	20.47

- 1. This information is provided as at June 30, 2024, and December 31 of the years shown.
- 2. Management expense ratio is based on total expenses, including sales tax, (excluding commissions and other portfolio transaction costs) for the stated period and is expressed as an annualized percentage of daily average net asset value during the period. Out of its management fees, and waivers and absorptions, as applicable, the Manager pays for such services to the ETF as investment manager compensation and marketing.
- 3. The Manager, at its discretion, may waive and/or absorb a portion of the fees and/or expenses otherwise payable by the ETF. The waiving and/or absorption of such fees and/or expenses by the Manager may be terminated at any time, or continued indefinitely, at the discretion of the Manager.
- 4. The trading expense ratio represents total commissions and other portfolio transaction costs expressed as an annualized percentage of daily average net asset value during the period. Transaction costs related to the purchase and/or sale of fixed income securities are typically embedded in the price of those transactions and are therefore not included in the trading expense ratio.
- 5. The ETF's management expense ratio (MER) and trading expense ratio (TER) include an estimated proportion of the MER and TER for any underlying investment funds held in the ETF's portfolio during the period.
- 6. The ETF's portfolio turnover rate indicates how actively its portfolio investments are traded. A portfolio turnover rate of 100% is equivalent to the ETF buying and selling all of the securities in its portfolio once in the course of the year. Generally, the higher the ETF's portfolio turnover rate in a year, the greater the trading costs payable by the ETF in the year, and the greater the chance of an investor receiving taxable capital gains in the year. There is not necessarily a relationship between a high turnover rate and the performance of the ETF.



(formerly Horizons Growth Asset Allocation Covered Call ETF)



Financial Highlights (continued)

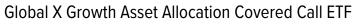
Management Fees

The Manager provides, or oversees the provision of, administrative services required by the ETF including, but not limited to: negotiating contracts with certain third-party service providers, such as portfolio managers, custodians, registrars, transfer agents, auditors and printers; authorizing the payment of operating expenses incurred on behalf of the ETF; arranging for the maintenance of accounting records for the ETF; preparing reports to unitholders and to the applicable securities regulatory authorities; calculating the amount and determining the frequency of distributions by the ETF; preparing financial statements, income tax returns and financial and accounting information as required by the ETF; ensuring that unitholders are provided with financial statements and other reports as are required from time to time by applicable law; ensuring that the ETF complies with all other regulatory requirements, including the continuous disclosure obligations of the ETF under applicable securities laws; administering purchases, redemptions and other transactions in units of the ETF; and dealing and communicating with unitholders of the ETF. The Manager provides office facilities and personnel to carry out these services, if not otherwise furnished by any other service provider to the ETF. The Manager also monitors the investment strategies of the ETF to ensure that the ETF complies with its investment objectives, investment strategies and investment restrictions and practices.

In consideration for the provision of these services, the Manager receives a monthly management fee at the annual rate of 0.49%, plus applicable sales taxes, of the net asset value of the ETF's units, calculated and accrued daily and payable monthly in arrears.

Any expenses of the ETF which are waived or absorbed by the Manager are paid out of the management fees received by the Manager.

The Manager paid substantially more than 100% of the management fees it received from the ETF during the period towards marketing and promotional costs, and towards the fees associated with the managerial, portfolio management and portfolio advisory services provided to the ETF.







Past Performance

Past performance information is not presented for the ETF as it has not been in continuous operation for one full calendar year.



Summary of Investment Portfolio

As at June 30, 2024

			% of ETF's
Asset Mix		Net Asset Value	Net Asset Value
U.S. Equities	\$	2,558,749	37.20%
Global Equities		1,943,084	28.25%
Canadian Equities		1,047,348	15.23%
Canadian Fixed Income Securities		802,179	11.66%
U.S. Fixed Income Securities		512,191	7.45%
Cash and Cash Equivalents		11,823	0.17%
Other Assets less Liabilities		2,665	0.04%
	\$	6,878,039	100.00%

			% of ETF's
Sector Mix		Net Asset Value	Net Asset Value
U.S. Broad Equity	\$	2,558,749	37.20%
Global Broad Equity		1,943,084	28.25%
Canadian Broad Equity		1,047,348	15.23%
Canadian Broad Fixed Income		802,179	11.66%
U.S. Broad Fixed Income		512,191	7.45%
Cash and Cash Equivalents		11,823	0.17%
Other Assets less Liabilities		2,665	0.04%
	\$	6,878,039	100.00%

Top Holdings	% of ETF's Net Asset Value
Global X S&P 500 Covered Call ETF	28.77%
Global X MSCI EAFE Covered Call ETF	19.95%
Global X S&P/TSX 60 Covered Call ETF	15.23%
Global X Canadian Select Universe Bond Index Corporate Class ETF	11.66%
Global X Nasdaq-100 Covered Call ETF	8.43%
Global X MSCI Emerging Markets Covered Call ETF	8.30%
Global X Mid-Term U.S. Treasury Premium Yield ETF	7.45%
Cash and Cash Equivalents	0.17%

The summary of investment portfolio may change due to the ongoing portfolio transactions of the ETF. The most recent financial statements are available at no cost by calling 1-866-641-5739, or (416) 933-5745, by writing to us at 55 University Avenue, Suite 800, Toronto, Ontario, M5J 2H7, by visiting our website at www.globalx.ca or through SEDAR+ at www.sedarplus.ca.



MANAGER'S RESPONSIBILITY FOR FINANCIAL REPORTING

The accompanying unaudited interim financial statements of Global X Growth Asset Allocation Covered Call ETF (formerly Horizons Growth Asset Allocation Covered Call ETF) (the "ETF") are the responsibility of the manager and trustee to the ETF, Global X Investments Canada Inc. (the "Manager"). They have been prepared in accordance with IFRS Accounting Standards ("IFRS") as issued by the International Accounting Standards Board using information available and include certain amounts that are based on the Manager's best estimates and judgements.

The Manager has developed and maintains a system of internal controls to provide reasonable assurance that all assets are safeguarded and to produce relevant, reliable and timely financial information, including the accompanying financial statements.

These financial statements have been approved by the Board of Directors of the Manager.

Rohit Mehta Director

Global X Investments Canada Inc.

Thomas Park Director

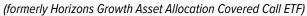
Global X Investments Canada Inc.

NOTICE TO UNITHOLDERS

The Auditor of the ETF has not reviewed these Financial Statements.

Global X Investments Canada Inc., the Manager of the ETF, appoints an independent auditor to audit the ETF's annual financial statements.

The ETF's independent auditor has not performed a review of these interim financial statements in accordance with Canadian generally accepted auditing standards.





Statements of Financial Position (unaudited)

June 30, 2024 and December 31, 2023

	2024	2023
Assets		
Cash and cash equivalents	\$ 11,823	\$ 14,247
Investments (note 6)	6,863,551	2,555,804
Amounts receivable relating to accrued income	50,301	13,428
Amounts receivable related to underlying investment fund's fee rebates	4,634	2,171
Total assets	6,930,309	2,585,650
Liabilities		
Accrued management fees (note 9)	2,835	1,204
Accrued operating expenses	666	956
Distribution payable	48,769	17,500
Derivative liabilities (note 3)	_	7,979
Total liabilities	52,270	27,639
Net assets	\$ 6,878,039	\$ 2,558,011
Number of redeemable units outstanding (note 8)	325,124	125,002
Net assets per unit	\$ 21.16	\$ 20.46

(See accompanying notes to financial statements)

Approved on behalf of the Board of Directors of the Manager:

Rohit Mehta Director Thomas Park Director



Statement of Comprehensive Income (unaudited) For the Period Ended June 30, 2024

	2024
ncome	
Dividend income	\$ 43,790
Interest income for distribution purposes	191
Management fees reimbursements (note 9)	9,874
Net realized gain (loss) on sale of investments and derivatives	194,186
Net realized gain (loss) on foreign exchange	(337)
Net change in unrealized appreciation (depreciation) of investments and derivatives	62,527
Net change in unrealized appreciation (depreciation) of foreign exchange	(153)
	310,078
Expenses (note 9)	
Management fees	12,162
Audit fees	3,104
Independent Review Committee fees	373
Custodial and fund valuation fees	230
Legal fees	275
Securityholder reporting costs	5,004
Administration fees	14,666
Transaction costs	1,583
	37,397
Amounts that were payable by the investment fund	
that were paid or absorbed by the Manager	(22,238
	15,159
Increase (decrease) in net assets for the period	\$ 294,919
ncrease (decrease) in net assets per unit	\$ 1.35

(See accompanying notes to financial statements)



(formerly Horizons Growth Asset Allocation Covered Call ETF)

Statement of Changes in Financial Position (unaudited) For the Period Ended June 30, 2024

	2024
Net assets at the beginning of the period	\$ 2,558,011
Increase (decrease) in net assets	294,919
Redeemable unit transactions	
Proceeds from the issuance of securities of the investment fund	4,750,206
Aggregate amounts paid on redemption of securities of the investment fund	(526,670)
Securities issued on reinvestment of distributions	2,630
Distributions:	
From net investment income	(201,057)
Net assets at the end of the period	\$ 6,878,039

(See accompanying notes to financial statements)



Statement of Cash Flows (unaudited) For the Period Ended June 30, 2024

	2024
Cash flows from operating activities:	
Increase (decrease) in net assets for the period	\$ 294,919
Adjustments for:	
Net realized (gain) loss on sale of investments and derivatives	(194,186)
Net change in unrealized (appreciation) depreciation of investments and derivatives	(62,527)
Net change in unrealized (appreciation) depreciation of foreign exchange	153
Purchase of investments	(1,753,089)
Proceeds from the sale of investments	1,901,365
Amounts receivable relating to accrued income	(36,873)
Other receivables	(2,463)
Accrued expenses	1,341
Net cash from (used in) operating activities	148,640
Cash flows from financing activities:	
Amount received from the issuance of units	17,260
Amount paid on redemptions of units	(1,013)
Distributions paid to unitholders	(167,158)
Net cash from (used in) financing activities	(150,911)
Net increase (decrease) in cash and cash equivalents during the period	(2,271)
Effect of exchange rate fluctuations on cash and cash equivalents	(153)
Cash and cash equivalents at beginning of period	14,247
Cash and cash equivalents at end of period	\$ 11,823
Interest received, net of withholding taxes	\$ 191
Dividends received, net of withholding taxes	\$ 6,918

(See accompanying notes to financial statements)



Schedule of Investments (unaudited)

As at June 30, 2024

Security	Shares	Average Cost	Fair Value
U.S. EQUITIES (37.20%)			
U.S. Broad Equity (37.20%)			
Global X Nasdaq-100 Covered Call ETF	48,078	\$ 531,066	\$ 579,821
Global X S&P 500 Covered Call ETF	107,259	1,863,296	1,978,928
		2,394,362	2,558,749
TOTAL U.S. EQUITIES		2,394,362	2,558,749
GLOBAL EQUITIES (28.25%)			
Global Broad Equity (28.25%)			
Global X MSCI EAFE Covered Call ETF	70,841	1,405,076	1,372,190
Global X MSCI Emerging Markets Covered Call ETF	28,906	574,293	570,894
		1,979,369	1,943,084
TOTAL GLOBAL EQUITIES		1,979,369	1,943,084
CANADIAN EQUITIES (15.23%)			
Canadian Broad Equity (15.23%)			
Global X S&P/TSX 60 Covered Call ETF	89,288	1,026,696	 1,047,348
TOTAL CANADIAN EQUITIES		1,026,696	 1,047,348
CANADIAN FIXED INCOME SECURITIES (11.66%)			
Canadian Broad Fixed Income (11.66%)			
Global X Canadian Select Universe Bond Index Corporate Class ETF	17,064	777,918	 802,179
TOTAL CANADIAN FIXED INCOME SECURITIES		777,918	 802,179
U.S. FIXED INCOME SECURITIES (7.45%)			
U.S. Broad Fixed Income (7.45%)			
Global X Mid-Term U.S. Treasury Premium Yield ETF	18,956	515,512	 512,191
TOTAL U.S. FIXED INCOME SECURITIES		515,512	512,191
Transaction Costs		(944)	
TOTAL INVESTMENT PORTFOLIO (99.79%)		\$ 6,692,913	\$ 6,863,551
Cash and cash equivalents (0.17%)			11,823
Other assets less liabilities (0.04%)			2,665
NET ASSETS (100.00%)			\$ 6,878,039



Notes to Financial Statements (unaudited)

June 30, 2024

1. REPORTING ENTITY

Global X Growth Asset Allocation Covered Call ETF (formerly Horizons Growth Asset Allocation Covered Call ETF) ("GRCC" or the "ETF") is an investment trust established under the laws of the Province of Ontario by Declaration of Trust and effectively began operations on October 10, 2023. The address of the ETF's registered office is: c/o Global X Investments Canada Inc., 55 University Avenue, Suite 800, Toronto, Ontario, M5J 2H7.

The ETF is offered for sale on a continuous basis by its prospectus in Class A units ("Class A") which trade on the Toronto Stock Exchange ("TSX") under the symbol GRCC. An investor may buy or sell units of the ETF on the TSX only through a registered broker or dealer in the province or territory where the investor resides. Investors are able to trade units of the ETF in the same way as other securities traded on the TSX, including by using market orders and limit orders and may incur customary brokerage commissions when buying or selling units.

The investment objective of GRCC is to provide a combination of a high level of income and moderate long-term capital growth, primarily by investing in exchange traded funds that provide exposure to a globally diversified portfolio of equity and fixed income securities. To mitigate downside risk and generate premiums, GRCC will be exposed to a dynamic option writing program.

Global X Investments Canada Inc. is the manager, trustee and investment manager of the ETF ("Global X", the "Manager" or the "Investment Manager"). The Investment Manager is responsible for implementing the ETF's investment strategies.

2. BASIS OF PREPARATION

(i) Statement of compliance

The financial statements have been prepared in accordance with IFRS Accounting Standards ("IFRS") as issued by the International Accounting Standards Board. Any mention of total net assets, net assets, net asset value or increase (decrease) in net assets is referring to net assets or increase (decrease) in net assets attributable to holders of redeemable units as reported under IFRS.

These financial statements were authorized for issue on August 9, 2024, by the Board of Directors of the Manager.

(ii) Basis of measurement

The financial statements have been prepared on the historical cost basis except for financial instruments at fair value though profit or loss, which are measured at fair value.

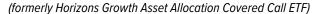
(iii) Functional and presentation currency

The financial statements are presented in Canadian dollars, which is the ETF's functional currency.

3. MATERIAL ACCOUNTING POLICY INFORMATION

The accounting policies set out below have been applied consistently to all periods presented in these financial statements.

Global X Growth Asset Allocation Covered Call ETF





Notes to Financial Statements (unaudited) (continued)

June 30, 2024

(a) Financial instruments

(i) Recognition, initial measurement and classification

The ETF is subject to IFRS 9, Financial Instruments ("IFRS 9") for the classification and measurement requirements for financial instruments, including impairment of financial assets and hedge accounting.

IFRS 9 requires financial assets to be classified based on the ETF's business model for managing the financial assets and contractual cash flow characteristics of the financial assets. The standard includes three principal classification categories for financial assets: measured at amortized cost, fair value through other comprehensive income, and fair value through profit or loss ("FVTPL"). IFRS 9 requires classification of debt instruments, if any, based solely on payments of principal and interests, and business model tests.

The ETF's financial assets and financial liabilities are managed and its performance is evaluated on a fair value basis. The contractual cash flows of the ETF's debt securities, if any, consist solely of principal and interest, however, these securities are neither held in held-to-collect, or held-to-collect-and-sell business models in IFRS 9.

Financial assets and financial liabilities at FVTPL are initially recognized on the trade date, at fair value (see below), with transaction costs recognized in the statement of comprehensive income. Other financial assets and financial liabilities are recognized on the date on which they are originated at fair value.

The ETF classifies financial assets and financial liabilities into the following categories:

- · Financial assets mandatorily classified at FVTPL: debt securities, equity investments and derivative financial instruments
- Financial assets at amortized cost: all other financial assets
- Financial liabilities classified at FVTPL: derivative financial instruments and securities sold short, if any
- · Financial liabilities at amortized cost: all other financial liabilities

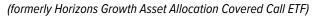
(ii) Fair value measurement

Fair value is the price that would be received to sell an asset or paid to transfer a liability in an orderly transaction between market participants at the measurement date in the principal or, in its absence, the most advantageous market to which the ETF has access at that date. The fair value of a liability reflects its non-performance risk.

Investments are valued at fair value as of the close of business on each day upon which a session of the TSX is held ("Valuation Date") and based on external pricing sources to the extent possible. Investments held that are traded in an active market through recognized public stock exchanges, over-the-counter markets, or through recognized investment dealers, are valued at their closing sale price. However, such prices may be adjusted if a more accurate value can be obtained from recent trading activity or by incorporating other relevant information that may not have been reflected in pricing obtained from external sources. Short-term investments, including notes and money market instruments, are valued at amortized cost which approximates fair value.

Investments held that are not traded in an active market, including some derivative financial instruments, are valued using observable market inputs where possible, on such basis and in such manner as established by the Manager. Derivative financial instruments are recorded in the statements of financial position according to the gain or loss that would be realized if the contracts were closed out on the Valuation Date. Margin deposits, if any, are included in the schedule of investments as margin deposits. See also, the summary of fair value measurements in note 6.

Global X Growth Asset Allocation Covered Call ETF





Notes to Financial Statements (unaudited) (continued)

June 30, 2024

Fair value policies used for financial reporting purposes are the same as those used to measure the net asset value ("NAV") for transactions with unitholders.

The fair value of other financial assets and liabilities approximates their carrying values due to the short-term nature of these instruments.

(iii) Offsetting

Financial assets and liabilities are offset and the net amount presented in the statements of financial position when there is a legally enforceable right to offset the recognized amounts and there is an intention to settle on a net basis, or to realize the asset and settle the liability simultaneously.

Income and expenses are presented on a net basis for gains and losses from financial instruments at FVTPL and foreign exchange gains and losses.

(iv) Specific instruments

Cash and cash equivalents

Cash and cash equivalents consist of cash on deposit and short-term, interest bearing notes with a term to maturity of less than three months from the date of purchase.

Forward foreign exchange contracts

Forward foreign exchange contracts, if any, are valued at the current market value thereof on the Valuation Date. The value of these forward contracts is the gain or loss that would be realized if, on the Valuation Date, the positions were to be closed out and recorded as derivative assets and/or liabilities in the statements of financial position and as a net change in unrealized appreciation (depreciation) of investments and derivatives in the statement of comprehensive income. When the forward contracts are closed out or mature, realized gains or losses on forward contracts are recognized and are included in the statement of comprehensive income in net realized gain (loss) on sale of investments and derivatives. The Canadian dollar value of forward foreign exchange contracts is determined using forward currency exchange rates supplied by an independent service provider.

Options

As part of the ETF's investment strategy, call options are written on the equities in the ETF's portfolio. The premium received from writing a call option is recorded as a derivative liability in the statements of financial position. These call options are valued at the current market value thereof on the Valuation Date. The difference between the premium received when the option was written and its current market value is recorded as a net change in unrealized appreciation (depreciation) of investments and derivatives in the statement of comprehensive income.

When a written call option expires, the ETF will realize a gain equal to the premium received. When a written option is bought back, the ETF will realize a gain or loss equal to the difference between the cost at which the contract was re-purchased and the premium received. When a written call option is exercised, the premium received is added to the proceeds from the sale of the underlying investments to determine the realized gain or loss. In all three cases, the gains or losses realized on call option premiums written is recorded as a net realized gain (loss) on sale of investments and derivatives in the statement of comprehensive income.



June 30, 2024

Redeemable units

The redeemable units are measured at the present value of the redemption amounts and are considered a residual amount of the net assets attributable to holders of redeemable units. They are classified as financial liabilities as a result of the ETF's requirement to distribute net income and capital gains to unitholders.

(b) Investment income

Investment transactions are accounted for as of the trade date. Realized gains and losses from investment transactions are calculated on a weighted average cost basis. The difference between fair value and average cost, as recorded in the financial statements, is included in the statement of comprehensive income as part of the net change in unrealized appreciation (depreciation) of investments and derivatives. Interest income for distribution purposes from investments in bonds and short-term investments represents the coupon interest received by the ETF accounted for on an accrual basis. Dividend income is recognized on the ex-dividend date. Distribution income from investments in other funds or ETFs is recognized when earned.

Income from derivatives is shown in the statement of comprehensive income as net realized gain (loss) on sale of investments and derivatives; net change in unrealized appreciation (depreciation) of investments and derivatives; and, interest income for distribution purposes, in accordance with its nature.

Income from securities lending, if any, is included in "Securities lending income" on the statement of comprehensive income and is recognized when earned. Any securities on loan continue to be displayed in the schedule of investments and the market value of the securities loaned and collateral held is determined daily (see note 7).

If the ETF incurs withholding taxes imposed by certain countries on investment income and capital gains, such income and gains are recorded on a gross basis and the related withholding taxes are shown as a separate expense in the statement of comprehensive income.

(c) Foreign currency

Transactions in foreign currencies are translated into the ETF's reporting currency using the exchange rate prevailing on the trade date. Monetary assets and liabilities denominated in foreign currencies at the reporting date are translated at the period-end exchange rate. Foreign exchange gains and losses are presented as "Net realized gain (loss) on foreign exchange", except for those arising from financial instruments at fair value through profit or loss, which are recognized as a component within "Net realized gain (loss) on sale of investments and derivatives" and "Net change in unrealized appreciation (depreciation) of investments and derivatives" in the statement of comprehensive income.


(d) Cost basis

The cost of portfolio investments is determined on an average cost basis.

(e) Increase (decrease) in net assets attributable to holders of redeemable units per unit

The increase (decrease) in net assets per unit in the statement of comprehensive income represents the change in net assets attributable to holders of redeemable units from operations divided by the weighted average number of units of the ETF outstanding during the reporting period.

Global X Growth Asset Allocation Covered Call ETF





Notes to Financial Statements (unaudited) (continued)

June 30, 2024

(f) Unitholder transactions

The value at which units are issued or redeemed is determined by dividing the net asset value of the ETF by the total number of units outstanding of the ETF on the applicable Valuation Date. Amounts received on the issuance of units and amounts paid on the redemption of units are included in the statement of changes in financial position. Orders for subscriptions or redemptions are only permissible on valid trading days, as defined in the ETF's prospectus.

(g) Amounts receivable (payable) relating to portfolio assets sold (purchased)

In accordance with the ETF's policy of trade date accounting for sale and purchase transactions, sales/purchase transactions awaiting settlement represent amounts receivable/payable for securities sold/purchased, but not yet settled as at the reporting date.

(h) Net assets attributable to holders of redeemable units per unit

Net assets attributable to holders of redeemable units per unit is calculated by dividing the ETF's net assets attributable to holders of redeemable units by the number of units of the ETF outstanding on the Valuation Date.

(i) Transaction costs

Transaction costs are incremental costs that are directly attributable to the acquisition, issue or disposal of an investment, which include fees and commissions paid to agents, advisors, brokers and dealers, levies by regulatory agencies and securities exchanges, and any applicable transfer taxes and duties. Transaction costs are expensed and are included in "Transaction costs" in the statement of comprehensive income.

(j) Changes in accounting policies

The Fund adopted Disclosure of Accounting Policies (Amendments to IAS 1 and IFRS Practice Statements 2) from January 1, 2023. Although the amendments did not result in any changes to the accounting policies themselves, they impacted the accounting policy information disclosed in the financial statements.

The amendments require the disclosure of 'material' rather than 'significant' accounting policies. The amendments also provide guidance on the application of materiality to disclosure of accounting policies, assisting entities to provide useful, entity-specific accounting policy information that users need to understand other information in the financial statements.

The Manager reviewed the accounting policies and amended the information disclosed in Note 3 as applicable.

4. CRITICAL ACCOUNTING ESTIMATES AND JUDGEMENTS

In preparing these financial statements, the Manager has made judgements, estimates and assumptions that affect the application of accounting policies and the reported amounts of assets, liabilities, income and expenses. Actual results may differ from these estimates. Estimates and underlying assumptions are reviewed on an ongoing basis. Revisions to estimates are recognized prospectively.

The ETF may hold financial instruments that are not quoted in active markets, including derivatives. The determination of the fair value of these instruments is the area with the most significant accounting judgements and estimates that the ETF has made in preparing the financial statements. See note 6 for more information on the fair value measurement of the ETF's financial instruments.



June 30, 2024

5. FINANCIAL INSTRUMENTS RISK

In the normal course of business, the ETF's investment activities expose it to a variety of financial risks. The Manager seeks to minimize potential adverse effects of these risks for the ETF's performance by employing professional, experienced portfolio advisors, by daily monitoring of the ETF's positions and market events, and periodically may use derivatives to hedge certain risk exposures. To assist in managing risks, the Manager maintains a governance structure that oversees the ETF's investment activities and monitors compliance with the ETF's stated investment strategies, internal guidelines and securities regulations.

Please refer to the most recent prospectus for a complete discussion of the risks attributed to an investment in the units of the ETF. Significant financial instrument risks that are relevant to the ETF, and analysis thereof, are presented below.

(a) Market risk

Market risk is the risk that changes in market prices, such as interest rates, equity prices, foreign exchange rates and credit spreads (not relating to changes in the obligor's/issuer's credit standing) will affect the ETF's income or the fair value of its holdings of financial instruments. The objective of market risk management is to manage and control market risk exposures within acceptable parameters, while optimizing the return.

(i) Currency risk

Currency risk is the risk that financial instruments which are denominated in currencies other than the ETF's reporting currency, the Canadian dollar, will fluctuate due to changes in exchange rates and adversely impact the ETF's income, cash flows or fair values of its investment holdings. The ETF may reduce its foreign currency exposure through the use of derivative arrangements such as foreign exchange forward contracts or futures contracts. The following tables indicate the foreign currencies to which the ETF had significant exposure as at June 30, 2024 and December 31, 2023, in Canadian dollar terms and the potential impact on the ETF's net assets (including the underlying principal amount of future or forward currency contracts, if any), as a result of a 1% change in these currencies relative to the Canadian dollar:

June 30, 2024	Financial Instruments	Currency Forward and/or Futures Contracts	Total	Impact on Net Asset Value
Currency	(\$000's)	(\$000's)	(\$000's)	(\$000's)
U.S. Dollar	3,130	_	3,130	31
Other	1,914	_	1,914	19
Total	5,044	_	5,044	50
As % of Net Asset Value	73.3%	0.0%	73.3%	0.7%

December 31, 2023	Financial Instruments	Currency Forward and/or Futures Contracts	Total	Impact on Net Asset Value
Currency	(\$000's)	(\$000's)	(\$000's)	(\$000's)
U.S. Dollar	1,116	_	1,116	11
Euro Currency	175	-	175	2
Other	546	-	546	5
Total	1,837	-	1,837	18
As % of Net Asset Value	71.8%	0.0%	71.8%	0.7%



June 30, 2024

(ii) Interest rate risk

The ETF may be exposed to the risk that the fair value of future cash flows of its financial instruments will fluctuate as a result of changes in market interest rates. In general, the value of interest-bearing financial instruments will rise if interest rates fall, and conversely, will generally fall if interest rates rise. There is minimal sensitivity to interest rate fluctuation on cash and cash equivalents invested at short-term market rates since those securities are usually held to maturity and are short term in nature.

The following table summarizes the ETF's exposure to interest rate risk, including the ETF's assets categorized by the remaining term to maturity:

Investments	Less than 1 year	1 - 3 years	3 - 5 years	> 5 years	Non-interest bearing	Total
As at	(\$000's)	(\$000's)	(\$000's)	(\$000's)	(\$000's)	(\$000's)
June 30, 2024	7	190	128	685	_	1,010
December 31, 2023	2	73	49	185	-	309

The percentage of the ETF's net assets exposed to interest rate risk as at June 30, 2024, was 14.7% (December 31, 2023 – 12.1%). The amount by which the net assets of the ETF would have increased or decreased, as at June 30, 2024, had the prevailing interest rates been lowered or raised by 1%, assuming a parallel shift in the yield curve, with all other variables remaining constant, was \$73,997 (December 31, 2023 – \$23,594). The ETF's interest rate sensitivity was determined based on portfolio weighted duration. In practice, actual results may differ from this sensitivity analysis.

(iii) Other market risk

Other market risk is the risk that the value of financial instruments will fluctuate as a result of changes in market prices (other than those arising from interest rate risk or currency risk), whether caused by factors specific to an individual investment, its issuer, or all factors affecting all instruments traded in a market or market segment. The Manager has implemented internal risk management controls on the ETF which are intended to limit the loss on its trading activities.

The table below shows the estimated impact on the ETF of a 1% increase or decrease in a broad-based market index, based on historical correlation, with all other factors remaining constant, as at the dates shown. In practice, actual results may differ from this sensitivity analysis and the difference could be material. The historical correlation may not be representative of future correlation.

Comparative Index	June 30, 2024	December 31, 2023
S&P Global 1200	\$53,794	\$1,021

(b) Credit risk

Credit risk on financial instruments is the risk of a financial loss occurring as a result of the default of a counterparty on its obligation to the ETF. It arises principally from debt securities held, and also from derivative financial assets, cash and cash equivalents, and other receivables. The ETF's maximum credit risk exposure as at the reporting date is represented by the respective carrying amounts of the financial assets in the statements of financial position. The ETF's credit risk policy is to minimize its exposure to counterparties with perceived higher risk of default by dealing only with counterparties that meet the credit standards set out in the ETF's prospectus and, when necessary, receiving acceptable collateral.

(formerly Horizons Growth Asset Allocation Covered Call ETF)

Notes to Financial Statements (unaudited) (continued)

June 30, 2024

Analysis of credit quality

The ETF's credit risk exposure by designated rating of the invested portfolio as at June 30, 2024, and December 31, 2023, is listed as follows:

Debt or Derivative Securities by Credit Rating	Percentage of Net Asset Value (%)		
	June 30, 2024	December 31, 2023	
AAA	5.4%	5.6%	
AA	5.4%	2.3%	
А	2.9%	3.2%	
BBB	1.0%	1.1%	
Total	14.7%	12.2%	

Designated ratings are obtained by Standard & Poor's, Moody's and/or Dominion Bond Rating Services. Where more than one rating is obtained for a security, the lowest rating has been used. Credit risk is managed by dealing with counterparties the ETF believes to be creditworthy and by regular monitoring of credit exposures. The maximum exposure to any one debt issuer as of June 30, 2024, was 7.5% (December 31, 2023 – 4.3%) of the net assets of the ETF.

(c) Liquidity risk

Liquidity risk is the risk that the ETF will encounter difficulty in meeting the obligations associated with its financial liabilities that are settled by delivering cash or another financial asset. The ETF's policy and the Investment Manager's approach to managing liquidity is to ensure, as far as possible, that it will always have sufficient liquidity to meet its liabilities when due, under both normal and stress conditions, including estimated redemptions of shares, without incurring unacceptable losses or risking damage to the ETF's reputation. Generally, liabilities of the ETF are due within 90 days. Liquidity risk is managed by investing the majority of the ETF's assets in investments that are traded in an active market and can be readily disposed. The ETF aims to retain sufficient cash and cash equivalent positions to maintain liquidity; therefore, the liquidity risk for the ETF is considered minimal.

6. FAIR VALUE MEASUREMENT

Below is a classification of fair value measurements of the ETF's investments based on a three level fair value hierarchy and a reconciliation of transactions and transfers within that hierarchy. The hierarchy of fair valuation inputs is summarized as follows:

- Level 1: securities that are valued based on quoted prices in active markets.
- Level 2: securities that are valued based on inputs other than quoted prices that are observable, either directly as prices, or indirectly as derived from prices.
- Level 3: securities that are valued with significant unobservable market data.



June 30, 2024

Changes in valuation methods may result in transfers into or out of an investment's assigned level. The following is a summary of the inputs used as at June 30, 2024, and December 31, 2023, in valuing the ETF's investments and derivatives carried at fair values:

		June 30, 2024		December 31, 2023		
	Level 1 (\$)	Level 2 (\$)	Level 3 (\$)	Level 1 (\$)	Level 3 (\$)	
Financial Assets						
Exchange Traded Funds	6,863,551	_	_	2,555,804	-	-
Total Financial Assets	6,863,551	-	-	2,555,804	-	_
Financial Liabilities						
Options	-	_	_	(7,979)	_	_
Total Financial Liabilities	_	-	-	(7,979)	-	_
Net Financial Assets and Liabilities	6,863,551	-	-	2,547,825	-	_

There were no significant transfers made between Levels 1 and 2 as a result of changes in the availability of quoted market prices or observable market inputs during the period or year shown. In addition, there were no investments or transactions classified in Level 3 for the period ended June 30, 2024, and for the year ended December 31, 2023.

7. SECURITIES LENDING

In order to generate additional returns, the ETF is authorized to enter into securities lending agreements with borrowers deemed acceptable in accordance with National Instrument 81-102 – *Investment Funds* ("NI 81-102"). Under a securities lending agreement, the borrower must pay the ETF a negotiated securities lending fee, provide compensation to the ETF equal to any distributions received by the borrower on the securities borrowed, and the ETF must receive an acceptable form of collateral in excess of the value of the securities loaned. Although such collateral is marked to market, the ETF may be exposed to the risk of loss should a borrower default on its obligations to return the borrowed securities and the collateral is insufficient to reconstitute the portfolio of loaned securities. Revenue, if any, earned on securities lending transactions during the year is disclosed in the ETF's statement of comprehensive income.

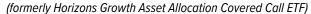
As at June 30, 2024, and December 31, 2023, the ETF was not participating in any securities lending transactions. For the period ended June 30, 2024, the ETF did not earn any income from securities lending transactions.

8. REDEEMABLE UNITS

The ETF is authorized to issue an unlimited number of redeemable, transferable Class E units each of which represents an equal, undivided interest in the net assets of the ETF. Each unit entitles the owner to one vote at meetings of unitholders. Each unit is entitled to participate equally with all other units with respect to all payments made to unitholders, other than management fee distributions, whether by way of income or capital distributions and, on liquidation, to participate equally in the net assets of the ETF remaining after satisfaction of any outstanding liabilities that are attributable to units of that class of the ETF. All units will be fully paid and non-assessable, with no liability for future assessments, when issued and will not be transferable except by operation of law.

The redeemable units issued by the ETF provide an investor with the right to require redemption for cash at a value proportionate to the investor's share in the ETF's net assets at each redemption date. They are classified as liabilities as a result of the ETF's requirement to distribute net income and capital gains to unitholders. The ETF's objectives in managing the redeemable units are to meet the ETF's investment objective, and to manage liquidity risk arising from redeemptions. The ETF's management of liquidity risk arising from redeemable units is discussed in note 5.







June 30, 2024

On any valid trading day, as defined in the ETF's prospectus, unitholders of the ETF may (i) redeem units of the ETF for cash at a redemption price per unit equal to 95% of the closing price for units of the ETF on the TSX on the effective day of the redemption, where the units being redeemed are not equal to a prescribed number of units ("PNU") or a multiple PNU; or (ii) redeem, less any applicable redemption charge as determined by the Manager in its sole discretion from time to time, a PNU or a multiple PNU of the ETF for cash equal to the net asset value of that number of units.

Units of the ETF are issued or redeemed on a daily basis at the net asset value per security that is determined as at 4:00 p.m. (Eastern Time) each business day. Purchase and redemption orders are subject to a 9:30 a.m. (Eastern Time) cut-off time.

The ETF is required to distribute any net income and capital gains that it has earned in the period. Income earned by the ETF is distributed to unitholders at least once per year, if necessary, and these distributions are either paid in cash or reinvested by unitholders into additional units of the ETF. Net realized capital gains, if any, are typically distributed in December of each year to unitholders. The annual capital gains distributions are not paid in cash but rather, are reinvested and reported as taxable distributions and used to increase each unitholder's adjusted cost base for the ETF. Distributions paid to holders of redeemable units are recognized in the statement of changes in financial position.

Please consult the ETF's most recent prospectus for a full description of the subscription and redemption features of the ETF's units.

For the period ended June 30, 2024, the number of units issued by subscription and/or distribution reinvestment, the number of units redeemed, the total and average number of units outstanding was as follows:

Period	Beginning Units Outstanding	Units Issued	Units Redeemed	Ending Units Outstanding	Average Units Outstanding
2024	125,002	225,122	(25,000)	325,124	218,465

9. EXPENSES

Management fees

The Manager provides, or oversees the provision of, administrative services required by the ETF including, but not limited to: negotiating contracts with certain third-party service providers, such as portfolio managers, custodians, registrars, transfer agents, auditors and printers; authorizing the payment of operating expenses incurred on behalf of the ETF; arranging for the maintenance of accounting records for the ETF; preparing reports to unitholders and to the applicable securities regulatory authorities; calculating the amount and determining the frequency of distributions by the ETF; preparing financial statements, income tax returns and financial and accounting information as required by the ETF; ensuring that unitholders are provided with financial statements and other reports as are required from time to time by applicable law; ensuring that the ETF complies with all other regulatory requirements, including the continuous disclosure obligations of the ETF under applicable securities laws; administering purchases, redemptions and other transactions in units of the ETF; and dealing and communicating with unitholders of the ETF. The Manager provides office facilities and personnel to carry out these services, if not otherwise furnished by any other service provider to the ETF. The Manager also monitors the investment strategies of the ETF to ensure that the ETF complies with its investment objectives, investment strategies and investment restrictions and practices.

In consideration for the provision of these services, the Manager receives a monthly management fee at the annual rate of 0.49%, plus applicable sales taxes, of the net asset value of the ETF's units, calculated and accrued daily and payable monthly in arrears. Any expenses of the ETF which are waived or absorbed by the Manager are paid out of the management fees received by the Manager.



June 30, 2024

Other expenses

Unless otherwise waived or reimbursed by the Manager, the ETF pays all of its operating expenses, including but not limited to: audit fees; trustee and custodial expenses; valuation, accounting and record keeping costs; legal expenses; permitted prospectus preparation and filing expenses; costs associated with delivering documents to unitholders; listing and annual stock exchange fees; index licensing fees, if applicable; fees payable to CDS Clearing and Depository Services Inc.; bank related fees and interest charges; extraordinary expenses; unitholder reports and servicing costs; registrar and transfer agent fees; costs associated with the Independent Review Committee; income taxes; sales taxes; brokerage expenses and commissions; withholding taxes; and fees payable to service providers in connection with regulatory compliance and tax matters in foreign jurisdictions.

The Manager, at its discretion, may waive and/or absorb a portion of the fees and/or expenses otherwise payable by the ETF. The waiving and/or absorption of such fees and/or expenses by the Manager may be terminated at any time, or continued indefinitely, at the discretion of the Manager.

Management fee reimbursements

Where the ETF holds other exchange traded funds offered for sale by the Manager or its affiliates, the ETF may be reimbursed by such ETFs it has invested in for any management fees charged by those ETFs that would be considered as duplicating the management fees of the ETF.

10. BROKER COMMISSIONS, SOFT DOLLARS AND RELATED PARTY TRANSACTIONS

Brokerage commissions paid on securities transactions may include amounts paid to related parties of the Manager for brokerage services provided to the ETF.

Research and system usage related services received in return for commissions generated with specific dealers are generally referred to as soft dollars.

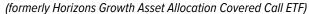
Brokerage commissions paid to dealers in connection with investment portfolio transactions, soft dollar transactions incurred and amounts paid to related parties of the Manager, if any, for the period ended June 30, 2024, were as follows:

Period Ended	Brokerage Commissions Paid	Soft Dollar Transactions	Amount Paid to Related Parties
June 30, 2024	\$1,583	\$nil	\$nil

In addition to the information contained in the table above, the management fees paid to the Manager described in note 9 are related party transactions, as the Manager is considered to be a related party to the ETF. Fees paid to the Independent Review Committee are also considered to be related party transactions. Both the management fees and fees paid to the Independent Review Committee are disclosed in the statement of comprehensive income. The management fees payable by the ETF as at June 30, 2024, and December 31, 2023 are disclosed in the statements of financial position.

The ETF may invest in other ETFs managed by the Manager or its affiliates, in accordance with the ETF's investment objectives and strategies. Such investments, if any, are disclosed in the schedule of investments.







June 30, 2024

11. INCOME TAX

The ETF has qualified as a mutual fund trust under the *Income Tax Act* (Canada) (the "Tax Act") and accordingly, is not taxed on the portion of taxable income that is paid or allocated to unitholders. As well, tax refunds (based on redemptions and realized and unrealized gains during the year) may be available that would make it possible to retain some net capital gains in the ETF without incurring any income taxes.

12. TAX LOSSES CARRIED FORWARD

Capital losses for income tax purposes may be carried forward indefinitely and applied against capital gains realized in future years. Non-capital losses carried forward may be applied against future years' taxable income. Non-capital losses that are realized in the current taxation year may be carried forward for 20 years. As at December 31, 2023, the ETF had no net capital or non-capital losses available.

13. OFFSETTING OF FINANCIAL INSTRUMENTS

In the normal course of business, the ETF may enter into various master netting arrangements or other similar agreements that do not meet the criteria for offsetting in the statements of financial position but still allow for the related amounts to be set off in certain circumstances, such as bankruptcy or termination of the contracts. As at June 30, 2024, and December 31, 2023, the ETF did not have any financial instruments eligible for offsetting.

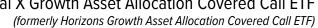
14. INTERESTS IN SUBSIDIARIES, ASSOCIATES AND UNCONSOLIDATED STRUCTURED ENTITIES

The ETF may invest in units of other ETFs as part of its investment strategies ("Investee ETF(s)"). The nature and purpose of these Investee ETFs generally, is to manage assets on behalf of third party investors in accordance with their investment objectives, and are financed through the issue of units to investors.

In determining whether the ETF has control or significant influence over an Investee ETF, the ETF assesses voting rights, the exposure to variable returns, and its ability to use the voting rights to affect the amount of the returns. In instances where the ETF has control over an Investee ETF, the ETF qualifies as an investment entity under IFRS 10 - *Consolidated Financial Statements*, and therefore accounts for investments it controls at fair value through profit and loss. The ETF's primary purpose is defined by its investment objectives and uses the investment strategies available to it as defined in the ETF's prospectus to meet those objectives. The ETF also measures and evaluates the performance of any Investee ETFs on a fair value basis.

Investee ETFs over which the ETF has control or significant influence are categorized as subsidiaries and associates, respectively. All other Investee ETFs are categorized as unconsolidated structured entities. Investee ETFs may be managed by the Manager, its affiliates, or by third-party managers.

Investments in Investee ETFs are susceptible to market price risk arising from uncertainty about future values of those Investee ETFs. The maximum exposure to loss from interests in Investee ETFs is equal to the total fair value of the investment in those respective Investee ETFs at any given point in time. The fair value of Investee ETFs, if any, are disclosed in investments in the statements of financial position and listed in the schedule of investments. As at June 30, 2024, and December 31, 2023, the ETF had material investments in the subsidiaries (Sub), associates (Assc) and unconsolidated structured entities (SE) listed below:





June 30, 2024

Investee ETF as at June 30, 2024	Place of Business	Туре	Ownership %	Carrying Amount
Global X S&P 500 Covered Call ETF	Canada	SE	1.23%	\$1,978,928
Global X MSCI EAFE Covered Call ETF	Canada	SE	11.81%	\$1,372,190
Global X S&P/TSX 60 Covered Call ETF	Canada	SE	1.38%	\$1,047,348
Global X Canadian Select Universe Bond Index Corporate Class ETF	Canada	SE	0.02%	\$802,179
Global X Nasdaq-100 Covered Call ETF	Canada	SE	0.34%	\$579,821
Global X MSCI Emerging Markets Covered Call ETF	Canada	SE	7.71%	\$570,894
Global X Mid-Term U.S. Treasury Premium Yield ETF	Canada	SE	1.30%	\$512,191

Investee ETF as at December 31, 2023	Place of Business	Туре	Ownership %	Carrying Amount
Horizons US Large Cap Equity Covered Call ETF	Canada	SE	0.67%	\$699,374
Horizons Intl Developed Markets Equity Index ETF	Canada	SE	0.13%	\$522,679
Horizons Canadian Large Cap Equity Covered Call ET	Canada	SE	0.69%	\$411,824
Horizons Cdn Select Universe Bond ETF	Canada	SE	0.01%	\$309,624
Horizons Emerging Markets Equity Index ETF	Canada	SE	0.31%	\$208,417
Horizons NASDAQ-100 Covered Call ETF	Canada	SE	0.21%	\$202,335
Horizons Mid-Term US Treasury Premium Yield ETF	Canada	SE	1.84%	\$201,551